

Spectral Q1-based coarse spaces for Schwarz methods Martin J Gander, Serge Van Criekingen

▶ To cite this version:

Martin J Gander, Serge Van Criekingen. Spectral Q1-based coarse spaces for Schwarz methods. Lecture Notes in Computational Science and Engineering, 2024, Lecture Notes in Computational Science and Engineering 149, 149, pp.231-238. cea-04295473

HAL Id: cea-04295473 https://cea.hal.science/cea-04295473

Submitted on 20 Nov 2023

HAL is a multi-disciplinary open access archive for the deposit and dissemination of scientific research documents, whether they are published or not. The documents may come from teaching and research institutions in France or abroad, or from public or private research centers. L'archive ouverte pluridisciplinaire **HAL**, est destinée au dépôt et à la diffusion de documents scientifiques de niveau recherche, publiés ou non, émanant des établissements d'enseignement et de recherche français ou étrangers, des laboratoires publics ou privés.

Spectral Q1-based coarse spaces for Schwarz methods

Martin J. Gander and Serge Van Criekingen

1 Introduction

The Q1 coarse space [DGL⁺12, GHS14] is based on coarse Q1 bilinear finite element functions on rectangular elements which are here the subdomains. Hence the coarse grid points are placed (in 2-D) around each cross point of the non-overlapping decomposition. It was studied by the authors in [GV19] and [GV21], together with several of its variants, in the context of the Restricted Additive Schwarz (RAS) method [CS99] with optimized Robin-type transmission conditions [Gan06]. Encouraging numerical results were obtained in that the resulting method, implemented in PETSc [BAA⁺22a, BAA⁺22b, BGMS97], showed computing times competitive with multigrid approaches on a 2-D Laplace test case, for both symmetric and nonsymmetric (i.e., with advection) problems. Among the different options invesitigated in [GV21], the so-called Half_Q1 (see also [CGH21]) appeared most promising, in that it halves the coarse space dimension compared to Q1 by using a selected combination of its basis functions, while causing only a moderate increase in iteration count, resulting in our best observed computing times. We therefore pursue here the investigation around this Half_Q1 coarse space and, more generally, Q1-based spectral coarse spaces [CV21], that is, coarse spaces based on the study of the eigenvectors of the underlying iteration operator, in our case the RAS iteration operator. Note however that we here do not compute a spectrum specific to each problem (as for instance in [CV21]): we define our coarse spaces based on the observation of the eigenmodes of the non-overlapping symmetric Laplace test case and hope that the resulting method will apply succesfully to a broader set of problems, as was the case

Serge Van Criekingen

Martin J. Gander

University of Geneva, e-mail: martin.gander@unige.ch

Institut du Développement et des Ressources en Informatique Scientifique (IDRIS), CNRS, Université Paris-Saclay, F-91403, Orsay, France and Université Paris-Saclay, UVSQ, CNRS, CEA, Maison de la Simulation, 91191, Gif-sur-Yvette, France, e-mail: serge.van.criekingen@idris.fr

in [GV21] adding overlap and advection. Note that we here restrict our analysis to homogeneous Dirichlet boundary conditions.

As already pointed out in [GV21], the largest two eigenvalues (i.e. closest to 1 in modulus) of the RAS iteration operator for the 2-D symmetric Laplace model problem appear to be equal in modulus and of opposite signs, while the corresponding eigenvectors appear to be one continuous (for the positive eigenvalue) and one discontinuous (for the negative one). We display these eigenmodes¹ in Fig. 1 for various square domain decompositions in the algebraically non-overlapping case (RAS then reduces to Block Jacobi), as obtained using the SLEPc [HRV05] eigenproblem companion package to PETSc, with the traditional 5-point finite difference discretization. These modes appear to be piecewise Q1 functions.

The Q1 basis functions at a cross point will be denoted by q_1, q_2, q_3, q_4 (i.e., bilinear with value 1 at the cross point and 0 at the other corners of the subdomain - see Fig. 2a), the four of them building up a "hat" around the cross point. (Note that we do not need to solve eigenproblems to use these Q1 functions.) The Half_Q1 coarse space is based on the observation of the 2×2 eigenmodes (Fig. 1a and 1b): these modes appear to be particular combinations of the Q1 basis functions at the cross point, namely $q_1 + q_2 + q_3 + q_4$ (the "hat" itself) and $q_1 - q_2 + q_3 - q_4$. The Half_Q1 coarse space is therefore obtained by taking these 2 combinations as basis functions, thus with 2 basis functions per cross point instead of 4 in the Q1 case. This is equivalent to taking the combinations $q_1 + q_4$ and $q_2 + q_3$ at each cross point.

By construction, the Half_Q1 space contains the first two eigenmodes of the non-overlapping RAS iteration operator in the case of a 2×2 decomposition. In turn, taking one of these first two RAS eigenmodes as initial guess of a coarse corrected (i.e., two-level) RAS iteration process, we obtain convergence at iteration 1 using the Half_Q1 coarse space (with square subdomains and a non-overlapping decomposition). For more than 2×2 subdomains, convergence at iteration 1 does not hold, but it still holds (with the same restrictions) for square decompositions using the Q1 coarse space, and it is moreover possible to define a Half_Q1⁺ coarse space, larger than Half_Q1 but smaller than Q1, so as to include the first two modes, i.e., so that this convergence at iteration 1 is verified. This will be described in section 2.

Another new Q1-based coarse space, named Checkerboard, is introduced in section 3. Based on the first two modes of the decomposition considered (not only the 2×2 one), it can be applied to non-square decompositions.

2 The Half_Q1⁺ coarse space

The $Half_Q1^+$ coarse space is built by adding a minimal number of extra basis functions to the $Half_Q1$ coarse space so as to contain the first two eigenmodes of the RAS iteration operator. It is meant to be smaller than the Q1 coarse space.

¹ The problem solved here in thus $Gx = \lambda x$ where $G := I - \left(\sum_{j=1}^{J} \tilde{R}_{j}^{T} A_{j}^{-1} \tilde{R}_{j}\right) A$, and R_{j} are restriction operators to the J non-overlapping subdomains decomposing the global domain.

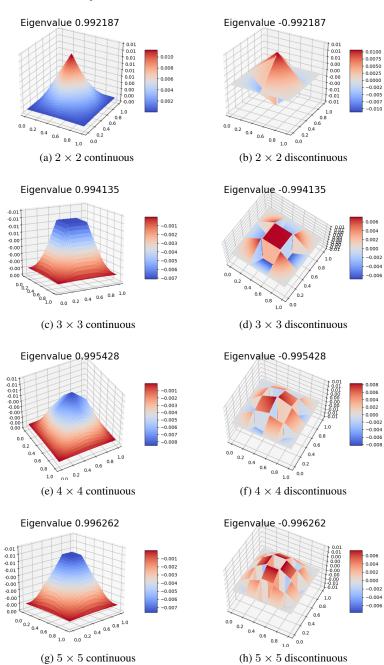


Fig. 1: Eigenmodes of the non-overlapping RAS iteration operator corresponding to the two largest eigenvalues in modulus for the 2×2 to 5×5 decompositions, for a global 256x256 fine mesh resolution.

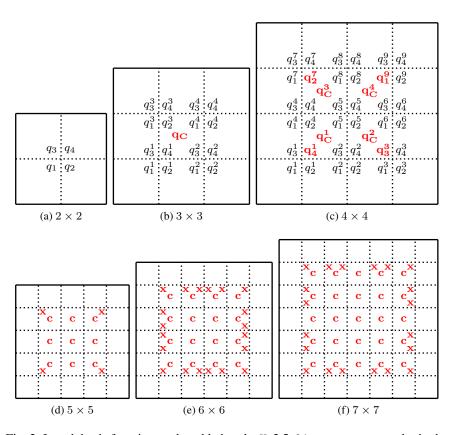


Fig. 2: In red, basis functions to be added to the Half_Q1 coarse space to obtain the Half_Q1⁺ one, for various decompositions. $q_1^i, q_2^i, q_3^i, q_4^i$ are the Q1 basis functions at cross point *i* and **q**_C represents a constant function in the considered subdomain. For the 5×5 to 7×7 decompositions, only a schematic view is given, with c representing a constant and **x** a Q1 basis function.

For the 2×2 decomposition, the Half_Q1⁺ coarse space is the same as the Half_Q1 one. This is not the case anymore for the 3×3 decomposition: starting from one of the first two modes of the RAS iteration operator (Figs. 1c and 1d), convergence of the Half_Q1 coarse-corrected RAS iteration process is not obtained at iteration 1, while it is the case with Q1. But what is missing in Half_Q1 to achieve convergence at iteration 1? Observing Figs. 1c and 1d, one can intuitively infer that adding a constant coarse function in the central subdomain to the Half_Q1 coarse space will greatly improve convergence at iteration 1. The Half_Q1⁺ coarse space is thus obtained from Half_Q1 by adding one single constant coarse function

in the central subdomain (q_C in Fig. 2b) and is of size 9 (8 for Half_Q1 and 16 for Q1).

For the 4×4 decomposition, the first two RAS modes are given in Figs. 1e and 1f. In this case, the minimal function set we found to add to Half_Q1 to resolve the first two modes is made out of one constant coarse function on each inner subdomain as well as the extra Q1 basis functions located at the four "inner corners" one subdomain away from the boundary, namely q_4^1 , q_3^3 , q_2^7 , q_1^9 in Fig. 2c. Thus, for this decomposition, Half_Q1⁺ is of size 26 (18 for Half_Q1 and 36 for Q1).

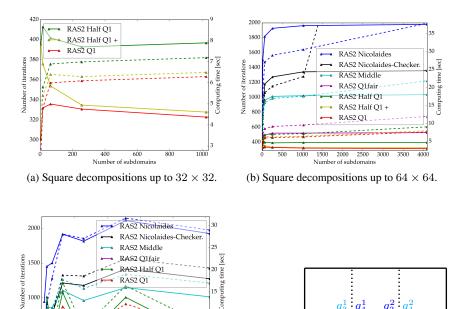
We pursued our investigations for larger $N \times N$ decompositions and observed that the extra basis functions to be added to the Half_Q1 coarse space to build Half_Q1⁺ remain of two types, namely constants on each non-boundary subdomain and extra Q1 basis functions located one subdomain away from the boundary, as described schematically in Figs. 2d, 2e and 2f. Note that for N odd, the extra basis functions on the "middle" subdomain on each side (one subdomain away from the boundary) appear not to be needed (see Figs. 2d and 2f). However, these appear to be needed in the case N = 11, 15, 19, 23, ... This was tested numerically up to N = 50, i.e., 2500 subdomains. Note that, while the size of Q1 and Half_Q1 asymptotically grow as $4N^2$ and $2N^2$ respectively, the size of Half_Q1⁺ grows as $3N^2$.

Once defined, the Half_Q1⁺ coarse space can be used in a general context: weak scaling experiment results for RAS with overlap 1 (in the PETSc sense, i.e, algebraic overlap of 2) are given in Fig. 3a. Starting from a random initial guess, the number of iterations and computing times necessary to bring the relative tolerance below 1.e-8 are given. In terms of iterations, Half_Q1⁺ tends to behave asymptotically like Q1, while using only $3N^2$ coarse functions instead of $4N^2$. In terms of computing time, Half_Q1⁺ yields scalable timings very close to Q1 and better than Half_Q1.

Note that the Half_Q1⁺ coarse space is not defined in the general rectangular case since then even the Q1 coarse space does not resolve the first two non-overlapping RAS eigenmodes. This is the case for instance for the 3×2 subdomain case whose eigenmodes are depicted in Figs. 4a and 4b. A close observation of these plots reveals that what appears as a horizontal edge at y = .5 (assuming three subdomains in x and two in y) is in fact slightly curved, giving an intuitive explanation to the non-inclusion of these modes into the Q1 coarse space.

3 The Checkerboard coarse space

The Checkerboard coarse space is based on the first two modes of the decomposition considered, not only the 2×2 one as in the Half_Q1 case. It is defined for square and rectangular decompositions, and contains 2 modes. For the 3×2 case and as illustrated in Fig. 3d these two modes are $q_1^1 + q_4^1 + q_3^2 + q_2^2$ and $q_3^1 + q_2^1 + q_4^2 + q_4^2$. This definition comes from the observation of Fig. 4a and 4b. Starting from one of these two modes, we observed that the Checkerboard coarse space gives the exact same iterates as Half_Q1 but with 2 coarse functions instead of 4.



Number of subdomains (c) With 4×2 , 8×4 and 16×8 decompositions.

100

150



 $q_3^2 q_4^2$ $q_1^2 \cdot q_2^2$

(d) 3×2 Checkerboard

 $q_3^1 : q_4^1$

 q_1^{\perp} q_2^1

Fig. 3: (a) to (c): Weak scaling experiment for overlapping RAS2 (256x256 fine mesh per subdomain) for various decompositions. Solid: number of iterations, dashed: computing times. (d): 3×2 Checkerboard coarse basis function definition.

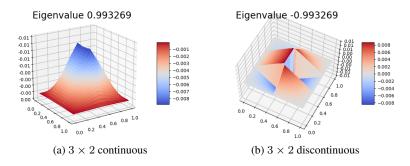


Fig. 4: Eigenmodes of the non-overlapping RAS iteration operator corresponding to the two largest eigenvalues in modulus in the case of 3×2 subdomains, for a global 256x256 fine mesh resolution.

50

Spectral Q1-based coarse spaces for Schwarz methods

For the 3×3 case, the two Checkerboard modes are defined to be (using the numbering in Fig. 2b and not including the constants) $q_1^1 + q_2^2 + q_3^3 + q_4^4 + q_4^1 + q_3^2 + q_2^3 + q_1^4$ for the first mode and the sum of the 8 other q_j^i for the second mode. This comes from the observation of Figs. 1c and 1d. It again produces the same iterates as Half_Q1 but with 2 coarse functions instead of 8.

For the 4 × 4 case, the observation of Figs. 1e and 1f leads us to define the first Checkerboard coarse basis functions as (using the numbering in Fig. 2c and grouping the q_j^i functions by subdomain) $q_1^1 + (q_2^2 + q_1^3) + (q_4^1 + q_3^2 + q_2^4 + q_1^5) + (q_4^3 + q_2^6) + (q_3^4 + q_1^7) + (q_5^4 + q_3^6 + q_2^8 + q_1^9) + (q_4^7 + q_3^8) + q_4^9$ and the second one as made out of the other q_j^i . Here these two Checkerboard coarse functions do not produce the same iterates as the Half_Q1 coarse functions (18 in this case). This is not surprising since no scalability can be achieved with only two coarse functions.

Nevertheless, it is still possible to obtain a scalable - at least in terms of iterations two-level method based on the two Checkerboard functions, by adding the constant function in each subdomain, yielding a coarse space of size $N^2 + 2$ that will be named Nicolaides-Checkerboard since it is the same as the Nicolaides coarse space [Nic87] but with two extra basis functions. Fig. 3b presents the same weak scaling experiment as Fig. 3a, but extended up to 4096 cores and also to other coarse spaces defined in [GV21], namely Middle (classical coarse space with one coarse point in the middle of each subdomain) and Q1_fair (same number of coarse mesh points as Q1, but equally distributed in space). The two extra Checkerboard functions yield a major improvement to the Nicolaides coarse space in terms of number of iterations, and this improvement is scalable in that it remains as effective when increasing the number of subdomains. In terms of computing time, the new coarse space appears not scalable above 1024 cores: the coarse solve (performed here with a parallel direct solver) remains a challenge, the two extra functions implying the whole domain.

Fig. 3c includes non-square decompositions up to 16 subdomains in one direction. These appear to require more iterations (and computing time) than their square counterparts. For the Half_Q1 coarse space, this can be related to the absence of affine modes for non-square subdomains pointed out in [CGH21].

4 Conclusions

We introduced two new Q1-based coarse spaces. Firstly, the Half_Q1⁺ coarse space is built from Half_Q1 (thus from the first two RAS modes of the 2×2 decomposition) so as to contain the first two RAS modes of the considered (square) decomposition while using a minimal set of coarse functions in order to remain smaller than Q1. It was shown to behave asymptotically like Q1 in terms of number of iterations, but using $3N^2$ coarse functions instead of $4N^2$. Secondly, the Checkerboard coarse space is built as the first two RAS modes of the decomposition considered and can be defined for square and rectangular decompositions. Combined with Nicolaides into the Nicolaides-Checkerboard coarse space, it yields a significant improvement in terms of number of iterations. Its scalability in time is still under investigation. Acknowledgements This work was performed using HPC resources from GENCI-IDRIS.

References

- [BAA⁺22a] S. Balay, S. Abhyankar, M. F. Adams, S. Benson, J. Brown, P. Brune, K. Buschelman, E. M. Constantinescu, L. Dalcin, A. Dener, V. Eijkhout, J. Faibussowitsch, W. D. Gropp, V. Hapla, T. Isaac, P. Jolivet, D. Karpeev, D. Kaushik, M. G. Knepley, F. Kong, S. Kruger, D. A. May, L. Curfman McInnes, R. Tran Mills, L. Mitchell, T. Munson, J. E. Roman, K. Rupp, P. Sanan, J. Sarich, B. F. Smith, S. Zampini, H. Zhang, H. Zhang, and J. Zhang. PETSc Web page. https://petsc.org/, 2022.
- [BAA⁺22b] S. Balay, S. Abhyankar, M. F. Adams, S. Benson, J. Brown, P. Brune, K. Buschelman, E. M. Constantinescu, L. Dalcin, A. Dener, V. Eijkhout, J. Faibussowitsch, W. D. Gropp, V. Hapla, T. Isaac, P. Jolivet, D. Karpeev, D. Kaushik, M. G. Knepley, F. Kong, S. Kruger, D. A. May, L. Curfman McInnes, R. Tran Mills, L. Mitchell, T. Munson, J. E. Roman, K. Rupp, P. Sanan, J. Sarich, B. F. Smith, S. Zampini, H. Zhang, H. Zhang, and J. Zhang. PETSc/TAO users manual. Technical Report ANL-21/39 - Revision 3.18, Argonne National Laboratory, 2022.
- [BGMS97] S. Balay, W.D. Gropp, L. Curfman McInnes, and B.F. Smith. Efficient management of parallelism in object oriented numerical software libraries. In E. Arge, A. M. Bruaset, and H. P. Langtangen, editors, <u>Modern Software Tools in Scientific Computing</u>, pages 163–202. Birkhäuser Press, 1997.
- [CGH21] F. Cuvelier, M. J. Gander, and L. Halpern. Fundamental coarse space components for schwarz methods with crosspoints. In <u>Domain Decomposition Methods in Science</u> and Engineering XXVI, Lecture Notes in Computational Science and Engineering, pages 39–50. Springer-Verlag, 2021.
- [CS99] X.-C. Cai and M. Sarkis. A restricted additive Schwarz preconditioner for general sparse linear systems. SIAM J. Sci. Comp., 21(2):239–247, 1999.
- [CV21] G. Ciaramella and T. Vanzan. On the asymptotic optimality of spectral coarse spaces. In <u>Domain Decomposition Methods in Science and Engineering XXVI</u>, Lecture Notes in Computational Science and Engineering, pages 181–188. Springer-Verlag, 2021.
- [DGL⁺12] O. Dubois, M.J. Gander, S. Loisel, A. St-Cyr, and D.B. Szyld. The optimized Schwarz methods with a coarse grid correction. SIAM J. Sci. Comp., 34(1):A421–A458, 2012.
- [Gan06] Martin J. Gander. Optimized Schwarz methods. <u>SIAM J. Numer. Anal.</u>, 44(2):669–731, 2006.
- [GHS14] M.J. Gander, L. Halpern, and K. Santugini. A new coarse grid correction for RAS/AS. In <u>Domain Decomposition Methods in Science and Engineering XXI</u>, Lecture Notes in Computational Science and Engineering, pages 275–284. Springer-Verlag, 2014.
- [GV19] M.J. Gander and S. Van Criekingen. New coarse corrections for restricted additive Schwarz using PETSc. In <u>Domain Decomposition Methods in Science and</u> <u>Engineering XXV</u>, Lecture Notes in Computational Science and Engineering, pages 483–490. Springer-Verlag, 2019.
- [GV21] M.J. Gander and S. Van Criekingen. Coarse corrections for schwarz methods for symmetric and non-symmetric problems. In <u>Domain Decomposition Methods in Science and Engineering XXVI</u>, Lecture Notes in Computational Science and Engineering, pages 589–596. Springer-Verlag, 2021.
- [HRV05] V. Hernandez, J. E. Roman, and V. Vidal. SLEPc: A scalable and flexible toolkit for the solution of eigenvalue problems. <u>ACM Trans. Math. Software</u>, 31(3):351–362, 2005.
- [Nic87] R. A. Nicolaides. Deflation of conjugate gradients with applications to boundary value problems. SIAM Journal on Numerical Analysis, 24:355–365, 1987.