

Rejuvenated but remembering

Eric Vincent

▶ To cite this version:

Eric Vincent. Rejuvenated but remembering. Nature Physics, 2023, 10.1038/s41567-023-02097-1. cea-04135494v2

HAL Id: cea-04135494 https://cea.hal.science/cea-04135494v2

Submitted on 11 Jul 2023

HAL is a multi-disciplinary open access archive for the deposit and dissemination of scientific research documents, whether they are published or not. The documents may come from teaching and research institutions in France or abroad, or from public or private research centers.

L'archive ouverte pluridisciplinaire **HAL**, est destinée au dépôt et à la diffusion de documents scientifiques de niveau recherche, publiés ou non, émanant des établissements d'enseignement et de recherche français ou étrangers, des laboratoires publics ou privés.

Rejuvenated but remembering

Eric Vincent



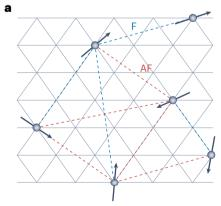
The structure of disordered materials typically ages, but sometimes also rejuvenates, resulting in intriguing memory properties. Progress in numerical simulations of spin glasses has now enabled replication of such phenomena from simple models.

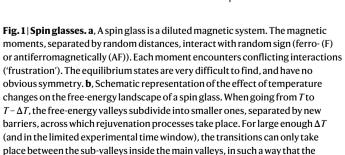
A spin glass is a diluted magnetic material in which the magnetic moments interact randomly, with a huge number of metastable states that prevent reaching equilibrium. It is constantly evolving – the aging phenomenon is well known from, for example, polymers, which get stiffer with time¹. Experiments on spin glasses have shown that, somewhat counter-intuitively, a 'rejuvenation' of the aged state can be observed when lowering the temperature. Yet, during this rejuvenation process, a 'memory' of the previous state can be preserved². Due to frustrated interactions, numerical simulations of spin glasses are highly time-consuming. Special-purpose computers have been developed that have led to spectacular progress. While experiments only access macroscopic variables (like magnetization), simulations offer a vision of what is happening at the scale of spins. Recently, Baity-Jesi and co-authors (calling themselves the Janus Collaboration) managed to compare the microscopic correlation length of 'spin-glass order' with that obtained in experiments³. Now, writing in *Nature Physics*,

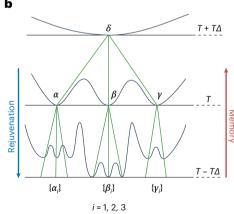
Baity-Jesi and co-authors succeeded in observing rejuvenation and memory effects⁴. Thus, we now understand that the basic ingredients of spin-glass models⁵ are enough to produce such complex phenomena. The icing on the cake is that 'temperature chaos' is now identified, together with the different length scales at which it takes place during rejuvenation. (Temperature chaos refers to the notion that typical spin configurations at a given temperature would be very atypical for another temperature.) In this manner, we come to understand how the spins are able to achieve aging, rejuvenation and memory effects at the macroscopic scale.

Magnetic interactions are positive in ferromagnets, tending to align all magnetic moments (or spins), whereas in antiferromagnets they are negative, driving the spins to anti-alignment. In a spin glass, the spin interactions have random signs (Fig. 1a). The first studied spin-glass materials were non-magnetic metals (Au, Ag, Pt, ...) in which a few percent of magnetic atoms (Fe, Mn, ...) were dispersed at random. The random interatomic distances and the spatially oscillatory character of the magnetic interaction in metals produce random sign interactions and a spin-glass state⁵.

In a spin glass, no equilibrium state of simple symmetry exists. The spin glass explores a complex free-energy landscape with a huge number of metastable states, which are separated by barriers of all heights, generating relaxation times spanning from paramagnetic times ($^{-10^{-12}}$ s) up to astronomical scales. A spin glass is virtually always out of equilibrium, and exhibits slow dynamics with aging effects⁷.







population rates of the main valleys are untouched, keeping the memory of previous aging at *T*. Hence the memory can be retrieved when re-heating and going back to the *T*-landscape. This hierarchy of states can be transcribed into a hierarchy of length scales². The higher the barrier to be crossed, the larger the length scale over which the spins are reorganized. In spin glasses, there is is a strong separation of the time scales that govern the dynamics on different length scales². Changing the temperature changes the length scale at which the system is observed, thereby allowing rejuvenation (concerning short length scales) and memory (stored in long length scales) to coexist. Panel **b** adapted from ref. 7 and references therein.

News & views

The Janus Collaboration has performed massive simulations of this slow dynamics. In the present paper 4 , Baity-Jesi and colleagues have simulated a set of 160^3 spins interacting with their nearest neighbours through randomly distributed couplings of value ± 1 . The high computing power, together with the use of clever algorithms, allows exploring up to 10^{11} Monte Carlo steps, which means covering a remarkable time range, from $10^{-12}\,\mathrm{s}$ up to tenths of a second, thus reaching the shorter time scale of the experiments.

In simulations, a microscopic correlation length $\xi_{
m micro}$ can be defined from a 4-point correlation function, which cannot be assessed in experiments. Starting from a random configuration of the spins, which corresponds to the state of a spin glass cooled from the paramagnetic state, the growth of 'spin-glass ordered domains' (correlated domains in which spins flip together) has been characterized by the slow increase of ξ_{micro} (ref. 8). On the side of the experiments, macroscopic quantities are measured, like the growing magnetization obtained after cooling in zero magnetic field (that is, the ZFC procedure) and applying a small field after a waiting time t_w . The derivative of the magnetization with respect to the log of time is bell-shaped, peaking at a characteristic relaxation time t_{eff} . Aging has been discovered in the experiments as a dependence of the peak position t_{eff} on the waiting time t_{w} . Namely, t_{eff} is found of the order of t_w itself, which means that the dynamic properties depend on the 'age' t_w (ref. 7). The same aging phenomenon has been known for a long time to exist in the mechanical properties of glassy polymers¹.

Baity-Jesi and colleagues were able to simulate this experimental procedure, with bell-shaped curves peaking at $t_{\rm eff} \approx t_{\rm w}$. The breakthrough is that they also observe a rejuvenation effect when the temperature is lowered: the peak is shifted to shorter times, and, after a long aging time at the lower temperature, they find that the memory of the previous age at the higher temperature is retrieved, although rejuvenation has occurred.

Why was it so difficult to observe these effects in simulations, although they have been evidenced in many experiments? To understand this point, we need to consider several length scales. Baity-Jesi and colleagues have simulated some past experiments in which another correlation length, $\xi_{\rm Z}$, was made accessible by studying the Zeeman magnetic coupling of the field with the growing spin-glass domains. First, they showed that in a simple aging experiment, $\xi_{\rm Z}$ and $\xi_{\rm micro}$ are similar. This is an important validation of the relevance of $\xi_{\rm Z}$ as measured in the experiments. Second, they showed that during a rejuvenation experiment $\xi_{\rm Z}$ is indeed reduced, while $\xi_{\rm micro}$ is untouched, keeping the memory of the previous age. Thus, the structure of the spin-glass

domains is highly non-trivial, short-length scales being reshuffled by rejuvenation while large scales are preserved. This points towards a hierarchical organization of different correlation length scales as a function of temperature, as was argued from the early experiments² (Fig. 1b). The key point is that the recent simulations can now explore sufficiently large correlation lengths (-16 lattice units), thus making it possible to separately investigate small-scale (from 3–6 lattice units) rejuvenation processes⁸.

Baity-Jesi and colleagues were able to examine the correlations between the spin configurations in the normal aging state, in the rejuvenated state, and in the memorized state. Strong temperature chaos is found when rejuvenation takes place, while it is absent when the same procedures are applied to a simple link-diluted ferromagnetic model. Hence, we can now understand how temperature chaos materializes in aging dynamics. The Janus Collaboration's simulations open the way to 'see' how spins behave during aging, rejuvenation and memory processes. And further progress can be expected from the close collaboration that they have established with experimentalists ¹⁰. Still, the dreamed breakthrough in experiments —access to the spin configurations — seems to remain out of reach despite notable efforts ¹¹. The progress presently made in simulations is all the more highly appreciable.

Eric Vincent⊠

Université Paris-Saclay, CEA, CNRS, SPEC, Gif-sur-Yvette, France.

⊠e-mail: eric.vincent@cea.fr

Published online: 19 June 2023

References

- 1. Struik, L. C. E. Physical Ageing in Amorphous Polymers and Other Materials (Elsevier, 1978).
- 2. Bouchaud, J.-P., Dupuis, V., Hammann, J. & Vincent, E. Phys. Rev. B 65, 024439 (2001).
- 3. Baity-Jesi, M. et al. Phys. Rev. Lett. 120, 267203 (2018).
- 4. Baity-Jesi, M. et al. Nat. Phys. https://doi.org/10.1038/s41567-023-02014-6 (2023).
- Kawamura, H. & Taniguchi, T. In Handbook of Magnetic Materials Vol. 24 (ed. Buschow, K. H. J.) Ch. 1 (Elsevier, 2015).
- 6. Bray, A. J. & Moore, M. A. Phys. Rev. Lett. 58, 57-60 (1987).
- Vincent E., and references therein, In Encylopedia of Condensed Matter Physics 2nd edn (Elsevier, in the press); preprint available at https://arxiv.org/abs/2208.00981
- Berthier, L. & Young, A. P. Phys. Rev. B 71, 214429 (2005).
- Joh, Y. G., Orbach, R., Wood, J. J., Hammann, J. & Vincent, E. Phys. Rev. Lett. 82, 438–441 (1999).
- 10. Paga, I. et al. Preprint at https://arxiv.org/abs/2207.10640 (2022).
- Faga, I. et al. Freprint at https://arxiv.org/abs/2207.
 Forestier, G. et al. Phys. Rev. B 102, 024206 (2020).

Competing interests

The author declares no competing interests.