



# Effect of high saline alkaline conditions onto radionuclide transport in a CEM V/A hardened cement paste



C. Landesman<sup>1\*</sup>, *N. Macé<sup>2\*\*</sup>*, J. Radwan<sup>2</sup>, S.Ribet<sup>1</sup>, N. Bessaguet<sup>1</sup>, K. David<sup>1</sup>, J. Page<sup>2</sup>, P. Henocq<sup>3</sup>

<sup>1</sup> Subatech UMR 6457 (CNRS-IN2P3, IMT-Atlantique, Université de Nantes) F-44307 Nantes, France

<sup>2</sup> Den-Service d'Etude du Comportement des Radionucléides (SECR), CEA, Université Paris-Saclay, F-91191 Gif-Sur-Yvette, France

<sup>3</sup> Andra, R&D Division, Transfer Unit, F-92298 Châtenay-Malabry, France

\*Corresponding author: <u>catherine.landesman@subatech.in2p3.fr</u> / \*\*Presenting author: <u>nathalie.mace@cea.fr</u>

## **Context and Objectives**

This study is a cooperative work between CEA and Subatech, in the framework of the CTEC laboratory group project managed by Andra. The main objective is the **determination of transport parameters** of radionuclides and toxic species (**HTO, Cs**<sup>+</sup>, Ni<sup>2+</sup>, Cl<sup>-</sup>, SeO<sub>3</sub><sup>2-</sup>) in Hardened

**Cement Paste** (HCP) as a function of ionic strength from 0.2 to 4.3 mol/kg<sub>solution</sub> reached by using NaNO<sub>3</sub>, Na<sub>2</sub>SO<sub>4</sub> or a mixture NaNO<sub>3</sub>/Na<sub>2</sub>SO<sub>4</sub> added to an Artificial Cement poreWater (ACW).

## **Results and Modelling for HTO and Cs-137 diffusion experiments**

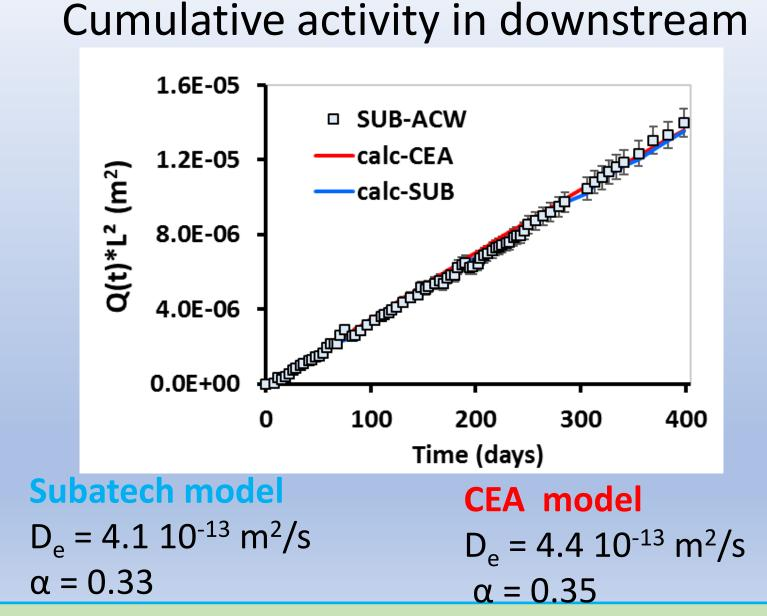
HCP is prepared with CEM V/A (S-V)42.5N, Rombas, Calcia ; water:cement = 0.40; curing time in ACW = 6m minimum ACW is prepared with **79 mM Na<sup>+</sup>, 291 mM K<sup>+</sup>, 0.6 mM Cl<sup>-</sup>, 1 mM SO<sub>4</sub><sup>2-</sup> + excess CaO (pH = 13.5)** HTO and Cs-137 are measured by liquid scintillation counting in dual mode after regular samplings of the solution in both reservoirs (In-Diff + T-diff) Cs-137 activities are measured by gamma-counter after HCP-post-diffusion-micro-grinding (In-Diff)

Diffusion model Fick second law equation		D <sub>a</sub> : apparent diffusion coefficient [m²/s] D <sub>e</sub> : effective diffusion coefficient [m²/s] α: material capacity factor [-]	
---	--	--	--

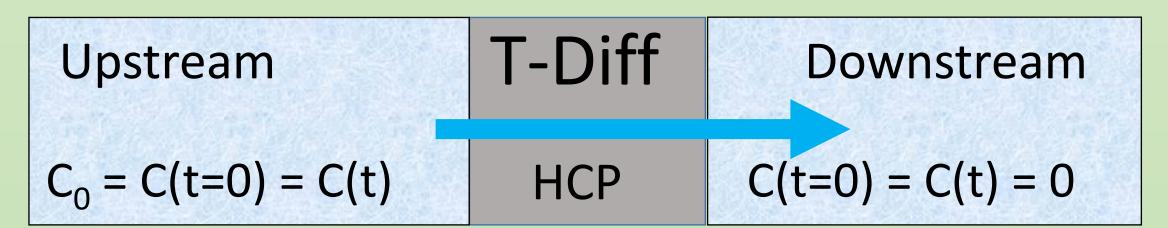
## **Diffusion experiments carried out at Subatech**

	NaNO <sub>3</sub> added to ACW [mol/kg <sub>solution</sub> ]		HTO	Cs-137 + 1mM CsCl
SUB-ACW	-	-	T-diff	T-diff
SUB-MIX1	_	0.3	T-diff	T-diff

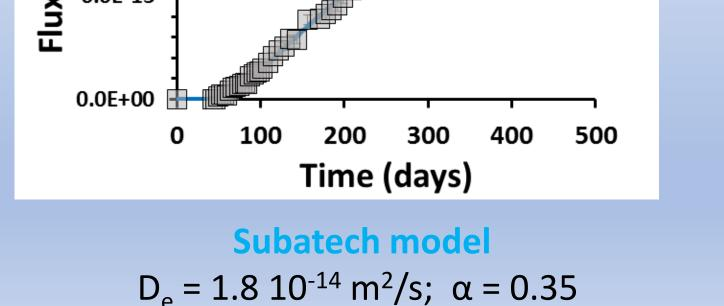
#### a) HTO in SUB-ACW



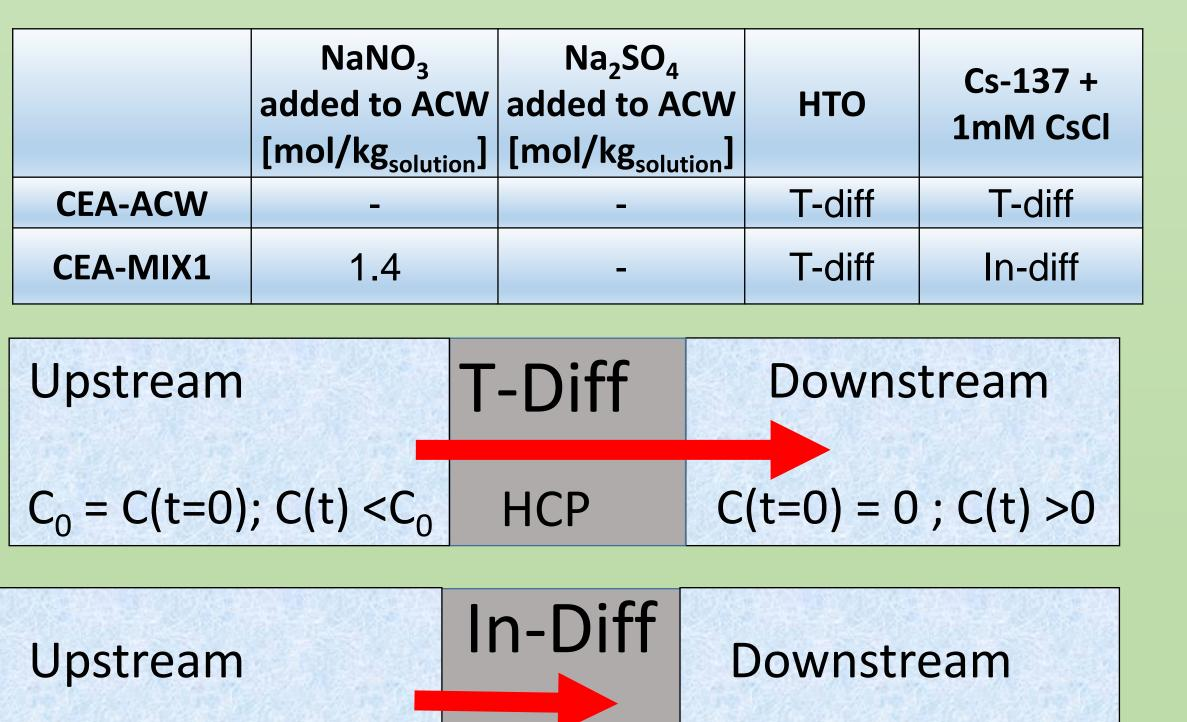
# CS-137 in SUB-MIX1 Diffusive flux



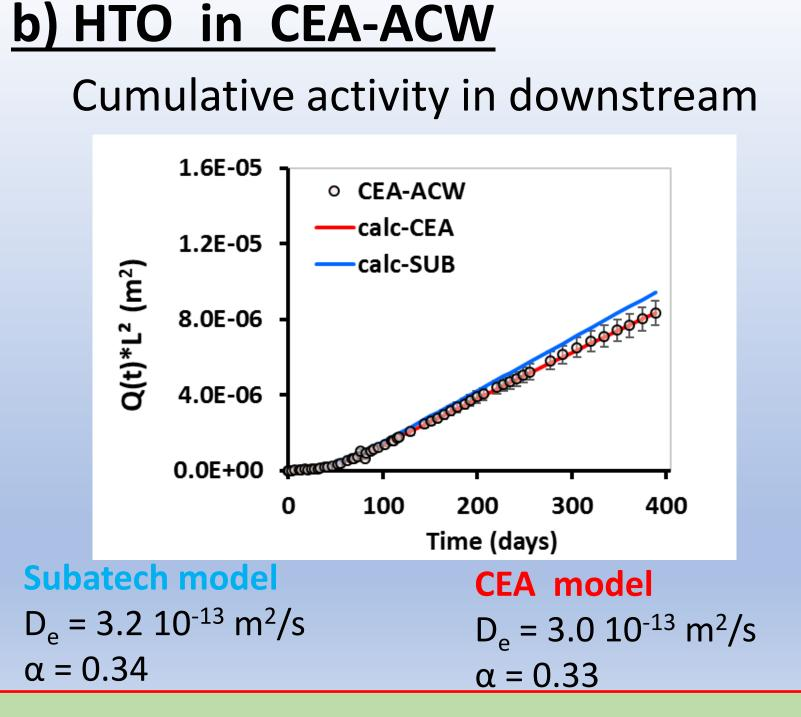
Subatech model: least-square fitting on Crank's analytical solution

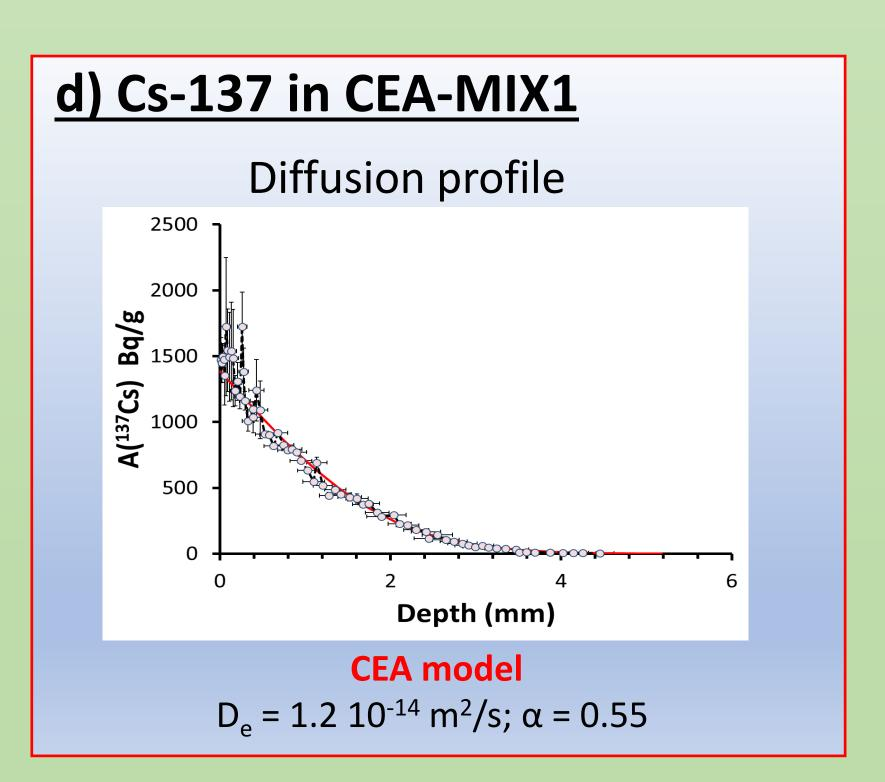


### **Diffusion experiments carried out at CEA**



HCP





**CEA model:** numerical tool *I-Mode* (Interpretation Model of Diffusion Experiment)

## **Conclusions**

 $C_0 = C(t=0); C(t) < C_0$ 

based on a Laplace-transform analytic-element (Moridis (1999), Furman and Neuman (2003), Didierjean *et al.* (2004)).

HTO diffusion: For most of the experiments, HTO steady-state diffusive flux is reached after around 200 days. Benchmarking exercises for the reference sample in ACW give similar results.

Whatever the salt mixture and considering the measurements uncertainties, the mean value of  $D_a(HTO)$  is (8.6 ± 2.7).10<sup>-13</sup> m<sup>2</sup>/s. <u>Cesium diffusion</u>: Cs experiments are still on-going due to a very low diffusivity compared to that obtained for HTO. All experiments confirm that Cs migrates slower than HTO, then considered as conservative for cesium transfer. <u>Finally, no significant effect of salt could have been evidenced yet on HTO and Cs diffusion parameters</u>.

#### **References**

Crank, J. (1975) The mathematics of diffusion, second ed., Oxford Science Publication, New York. Didierjean, S., Maillet D., Moyne, C. (2004) Advances in Water Ressources 27, 657-667. Furman, A., Neuman, SP. (2003) Advances in Water Ressources 26 (12) 1229–1237. Moridis ,G. J. (1999) Water Resources Research 35 (6), 1729-1740.

C(t=0) = C(t) = 0

NUWCEM |24 – 28 October 2018 | Avignon, France Cement-based Materials for Nuclear Waste